Custom office furniture desks





PERSONAL L SHAPE

Mahogany Imptression / Silver Straight Pulls

A basic desk need not be primitive.

This single height unit with a bold aesthetic allows individuals a personal space they can be proud of.



Typical B2015-1

PRIVATE SPACE

Candlelight / Black Straight Pulls

Shirk the ordinary with an O-Shaped Leg and multi-height workstation.

Just as eye catching as it is funcational, this style fits any modern theme.



Typical B2015-2



Typical B2015-3 Nutmeg / Nickel Bar Pulls

PRIVATE OFFICE Natural Maple / Black Rail Pulls

The image on the left portrays a floating, open-style hutch, mixed lateral storage and a work surface supported by our contemporary H Leg. While the image on the right uses the same foot print as the left, we designed the workstation using sleek hutch supported O-Legs and modern square post legs.





Typical B2015-4 Chocolate Pear / Nickel Bar Pulls

Typical B2015-5 Natural Maple Desk / Black Rail Pull

SHARED SPACE

Promote easy communication and the sharing of ideas with freestanding surfaces. This open design has a small footprint, yet is spacious enough for your personal belongings and office essentials.

Available components include power and data modules, dozens of storage configurations, sound dampening, and mutiple height modesty panels. Shown below are 3 post leg options, each one offering your office a unique style.



Typical B2015-6 Tuxedo / Black Rail Pulls



H Leg



O Leg



Square Leg

EXCHANGE IDEAS



Typical B2015-7 Copa Cabana / Silver Straight Pulls

Typical B2015-8 Chocolate Pear / Silver Straight Pulls



Typical B2015-9 Candlelight / Silver Straight Pulls



Typical B2015-10 Graphite Wood / Nickel Bar Pulls



Typical B2015-12 Shiraz Cherry & White / Silver Straight Pulls



Typical B2015-11 Charcoal / Black Rail Pulls



Typical B2015-13 Chocolate Pear / Silver Straight Pulls



PERSONAL L SHAPE Mahogany Impression / Silver Straight Pulls



Typical B2015-15 Summerflame / Black Rail Pulls



Typical B2015-16

ADD PRIVACY

Adding a vertical panel to worksurface allows for semi-private space in an open concept setting.





Typical B2015-17 Chocolate Pear / Nickel Bar Pulls

TEAMWORK Shiraz Cherry / Nickel Bar Pulls





Typical B2015-18

Typical B2015-19 Graphite Wood / Nickel Rail Pulls



Typical B2015-20 Graphite Wood / Nickel Rail Pulls



Small office desks

Typical B2015-21 Candlelight / Black Straight Pulls

ADD A MODESTY

Add an optional modesty panel underneath desktops for added privacy. Modesty panles are available in mutliple materials and finish options.



Typical B2015-22 Graphite Wood / Nickel Bar Pulls

Typical B2015-23 Charcoal / Black Rail Pulls



Typical B2015-24 Shiraz Cherry / Nickel Bar Pulls Modular Office Furniture



Typical B2015-25 Shiraz Chery & White / Silver Flat Loop Pulls



Typical B2015-26

EXECUTIVE SPACES

Tuxedo / Silver Rail Pulls



Modular office furniture









MORE STYLE

We offer two material thicknesses with 26 standard finishes including the abilty to mix and match tones. Various handle, fabric and edge options can help you create a personalized office. Consider adding metalic, fabric acrylic or glass accents to truely stand out.










MORE FUNCTION

2500 standard catalogue components with the ability to modify any size or shape with ease. Our custom capabilities are second to none, yet won't cost you an arm and a leg. Speak with one of our approved resellers for a 3D drawing created specifically for your unique needs.



Typical B2015-28 Brunito Cherry / Silver Straight Pulls

AMAZING STYLE AWESOME VALUE

From a basic desk to fully loaded we offer great style, quality and function at a price point that affordable.



Typical B2015-29 Dark Rum / Nickel Rail Pulls



Typical B2015-30 | White executive desk Tuxedo / Nickel Rail Pulls



Typical B2015-31 Dark Rum / Nickel Rail Pulls



Typical B2015-32 Tuxedo / Nickel Rail Pulls



HEIGHT ADJUSTABLE OFFICE DESK

Ergonomic experts everywhere agree the option of a sit-stand can make individuals more productive and efficient over long periods. Giving your staff the tools they need to be successful includes providing a comfortable and creative work environment.





Typical B2015-34
Tuxedo & White





Typical B2015-35 Maple & White

FLIP TOP

When space is at a premium, transform a non-traditional work area using a flip top table. Roll these in to create collaborative and instructional work environmental then easily fold and tuck them away.





Typical B2015-36 White





Typical B2015-37 White

HEIGHT ADJUSTABLE OFFICE DESK



Typical B2015-38 | Counter Height Desk Summerflame / Black Straight Pull



Typical B2015-39
Mahogany Impression / Silver Flat Loop Pull





Typical B2015-40 | Tall Computer Desk Chocolate Pear / Silver Flat Loop Pull



Custom office furniture tables





CONFERENCE ROOM FURNITURE

The sky is the limit on customization Just ask and see what's possible!



Typical CT# 1

Modular office furniture



Typical CT# 9

Creative office furniture



Typical CT# 5

Cool office furniture



Typical CT# 15

Modular office furniture



Typical CT# 7

Large conference room tables

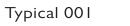
Custom reception desk furniture





RECEPTION FURNITURE







White reception desk



Typical 002



Custom reception desk Typical 003



Curved reception desk



Reception counter Typical 004



Typical 005

Small reception desk



Custom office furniture

Typical 006



Typical 007



L shaped reception desk Typical 008





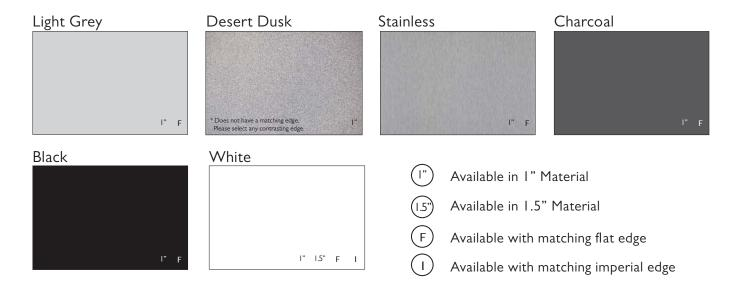
Cherry office furniture Typical 009



Office reception furniture

FINISH OPTIONS





FABRIC OPTIONS



This booklet is for reference only. Printed representations may differ from the actual color. Please consult an actual sample before ordering.

HANDLE OPTIONS

Waterfall - Nickel



Double Pull - Nickel



Flat Loop - Nickel



Knob - Silver



Waterfall - Nickel



Double Pull - Black



Flat Loop - Brass



Knob - Brass



Straight - Silver



Rail - Black



Flair - Nickel



Flat Edge



Straight - Black



Rail - Nickel



Bar - Nickel



Imperial Edge



ENVIRONMENTAL

INDOOR ADVANTAGE

THINKING GREEN

Taking care of your workspace is our business.

Taking care of the environment is our responsibility.

Our products are manufactured using materials from sustainable forests and other well managed sources of wood fiber.

SCS CERTIFIED GOLD ™

Indoor Advantage Gold subjects all products to the most rigorous indoor air quality standards in North America. In addition Indoor Advantage tests individual components as well as completed and fully assembled product. The entire IOF line is certified and supports a healthy indoor environment by meeting the strict indoor air quality (IAQ) limits of SCS' Indoor Advantage Gold program.

(CONFORMS TO THE ANSI/BIFMA FURNITURE EMISSIONS STANDARD (M7.1/X7.1-2011) FOR THE OPEN PLAN AND PRIVATE OFFICE WORKSTATION PARAMETERS 1; ANSI/BIFMA E3-2012 (CREDITS 7.6.1, 7.6.2) FOR THE OPEN PLAN AND PRIVATE OFFICE WORKSTATION PARAMETERS 1; AND ANSI/BIFMA E3-2012 (CREDIT 7.6.3) FOR THE PRIVATE OFFICE WORKSTATION PARAMETER)

LIFETIME WA RRANTY

With SCS Gold™ certification use of commercial quality materials and a dedicated and experienced workforce we confidently back all our products with a lifetime warranty.

We make furniture that looks great, fits, functions and stands the test of time.

Please see our website for additional information regarding SCS, being green or our warranty.

For additional information please visit our website.